

Equal Tee

Quickly and securely connects three MDPE pipes of equal size

Overview

JG Speedfit cold water service equal Tee to connect three equal MDPE pipe sizes. The uniquely designed push-fit fitting incorporates stainless teeth to provide a tight and secure grip on the pipe. Simply push the push-fit fitting fully onto the pipe. The connection is demountable, making it easy to work with in the ground when maintaining or altering an existing set-up.

The JG Speedfit cold water service equal Tee is up to 40% faster to install than traditional methods and is easier to use in confined spaces by removing the need for hot works and tools.

Designed, manufactured and assembled in the UK



- Instant push-fit connection
- Install and demount in seconds without tools
- Stainless steel teeth grab ring provides extra grip on the pipe
- Durable material with high impact resistance
 Non-toxic and no scale build-up
- Resists corrosion and biological growth
- Compatible with MDPE pipes only (inserts required)
- Suitable for cold water use only

Product code	Description	Size	Bag QTY
UG201B	Cold Water Service Equal Tee	20mm	1
UG202B	Cold Water Service Equal Tee	25mm	1
UG203B	Cold Water Service Equal Tee	32mm	1







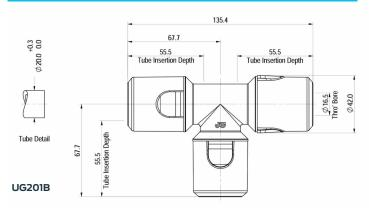


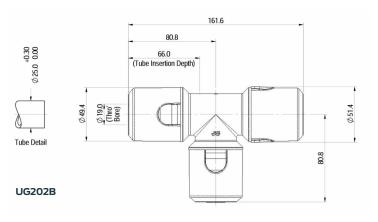
Equal Tee


Working parameters & specifications

Application		Usual working temperature °C	Maximum working temperature °C	Maximum working pressure, bar
Cold Water (indirect and direct mains)		20	20	16
Materials				
Body	Polypropylene (Glass Filled), Black			
O-Ring	Ethylene Polypropylene Diene Monomer (EPDM)			
Collet	Acetal Copolymer (Unfilled) Blue			
Collet Teeth	Stainless Steel			
Collet Cover	Acetal Copolymer (Unfilled) Blue			
Support Washer	Acetal Copolymer (Un	filled) Blue		

Dimensions – All measurements in mm unless otherwise stated







UG203B

Dimensions in mm